


2013 CSNA Industry Seminar Newport Beach

California Department of Education Nutrition Services Division


State Update

Carol Chase Huegli Louise Casias



Today's Overview

- \$.06 Certification & Validation Status
- Food Fight Report
- Breakfast
- > Administrative Review Highlights



Menu Certification & Validation Status (as of April 29, 2013)

1026 : Total menu packets received, 77%


(833): Total certified, 63%

189 : Current inventory

276: Agencies Selected for Validation

(33% of agencies certified)


109 : Validations completed



Food Fight Report


Prepared for the CA Senate Rules
Committee by
CA Senate Office of Oversight and
Outcomes
February 6, 2013

Hearing: May 9, 2013



Goals of the New Administrative Review Process

- 3 year review cycle
- Less time on-site at SFA
- Philosophy of Partnership: technical assistance



Implementation

- States have the option to:
 - Use new process in its entirety
 - Use current process (CRE + Nutrient Analysis)
- Agency Selection
 - First: agencies that were due for a CRE in 2012-13 & did not receive them
 - Second: agencies not yet certified or denied certification
 - Third: other USDA risk criteria




AR Framework

Pre-Review (Assessment)








Eligibility Review

Application Review

Statistical Sampling

AR Modular Organization


Meal Access & Reimbursement	Meal Pattern & Nutrition Quality	Resource Management	General Program Compliance	Other Federal Program Reviews
 Certification & Benefit Issuance Verification Meal Counting & Claiming 	 Meal Components & Quantity OVS Dietary Specs & Nutrient Analysis 	 Risk Assessment Nonprofit SFS Acct. Paid Lunch Equity Non-program foods revenue Indirect Costs USDA Foods 	 Civil Rights SFA on-site Monitoring Local Wellness Policy Competitive Foods Water Food Safety SBP & SFSP Outreach 	 Afterschool Snacks Seamless Summer Option Fresh Fruit & Vegetable Program Special Milk Program



Determination of Number of Review Sites


Number of	Minimum	Number of	Minimum	
Sites in the	Number of	Sites in the	Number of	
School	Sites to	School	Sites to	
Food	Review for	Food	Review for	
Authority	NSLP	Authority	NSLP	
1 to 5	1	41 to 606		
6 to 10	2	61 to 808		
11 to 20	3	81 to 10010		
21 to 40	4	101 or More12*		

* 12 plus 5 percent of the number of sites over 100. Fractions must be rounded to the nearest whole number.




Pilot Findings

- More user friendly & time efficient
- Reduces the hours & reviewers onsite
- Makes the review more of a team effort — the SA reviewers and the SFA working together — and reduces the "gotcha" aspect of the review.
- SFA has more time to provide information, will better understand why providing that information.




More Information to Come

- Seamless Summer: will follow summer after review
- Communication: this summer
- Webinars: start of school
- Face to Face Training, including Fall CSNA Conference



Questions or Comments?



Thank you for joining us today!!!

